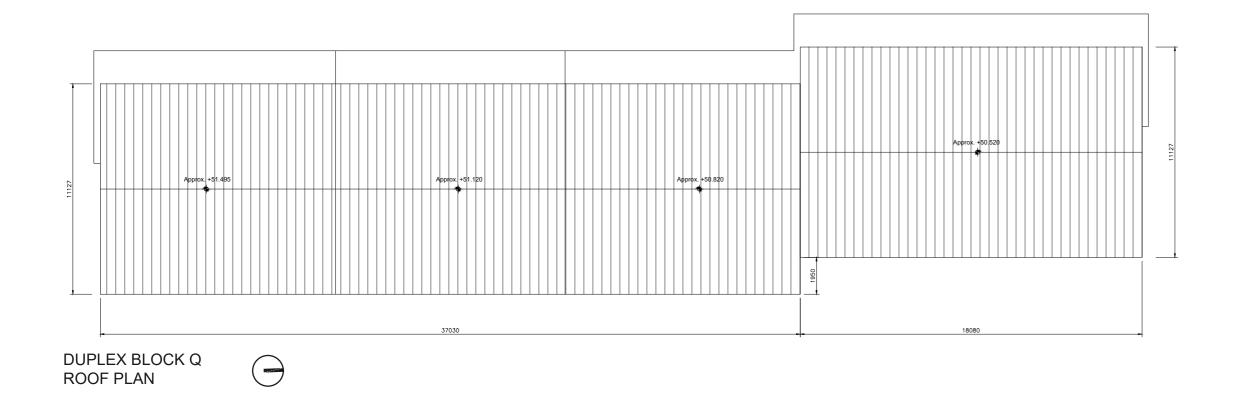


DUPLEX BLOCK Q FRONT ELEVATION



DUPLEX BLOCK Q REAR ELEVATION

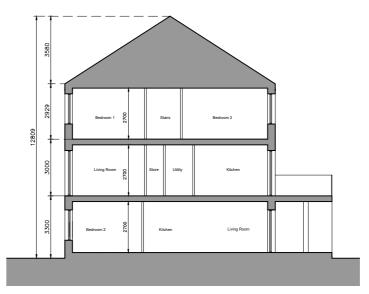




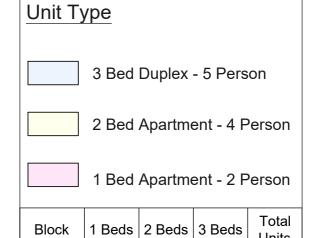
DUPLEX BLOCK Q SIDE ELEVATION (SOUTH)



DUPLEX BLOCK Q SIDE ELEVATION (NORTH)



DUPLEX BLOCK Q SECTION AA



5

9

Q

C This drawing is copyright.

- Do not scale this drawing.Errors and omissions to be immed
- 2 Errors and omissions to be immediately notified to Architect.
- 3 All dimensions to be checked on site.4 To be read with relevant Engineers drawings.

Note on Internal Floor Plans
All noted room areas are gross.
The proposed areas and aggregate areas comply
with Sustainable Urban Housing: Design
Standards for New Apartments Guidelines for
Planning Authorities. (December 2020)

Where bedroom areas are noted they are exclusive of any built-in storage space.

Storage is generally provided off the hallway or kitchen, and is not provided within a bedroom.
Furniture, fittings and fixtures shown on the plans

External Finishes:

Roof:

Slate or clay/concrete tiles with solar thermal or photovoltaic panels subject to orientation and detailed design

Valls:

Selected facing brick with render where indicated on drawings with precast / stone capping or pressed metal capping to parapets

Cladding to Upper Level: Dark metal / Dark fibre cement boarding where indicated on drawings.

> Louvres: Proprietary n

Proprietary metal louvred doors with colour to match windows/doors where indicated on drawings.

Windows: Aluminium framed window system

Adminium named window system

Gutters/downpipes: uPVC or aluminium

Balconies:

Projecting: Toughened glazing & stainless steel handrails on precast concrete or metal frame galvanized steel base and guarding/ railing.

Entrance Canopy: Pressed or standing seam metal on Timber

framing

evisions	da	te inls
Duplex Block Q Roof Plan, Section Elevations	cad ref. I:118\1830 - Mooretown Phase 3\Planning Stage 3\Duplexes	1830-SHD-D-17-301
Development at Mooretown - Swords Phase 3	scale 1:200 A2 date APL '22	
	drawn	
	MN	
	che	ecked

client

Gerard Gannon Properties

Planning SHD Stage 3

15

CONROY CROWE KELLY ARCHITECTS

65 MERRION SQUARE DUBLIN 2

PHONE 6613990\1 FAX 6765715 e-mail info@cck.ie